Metro Animal Care and Control

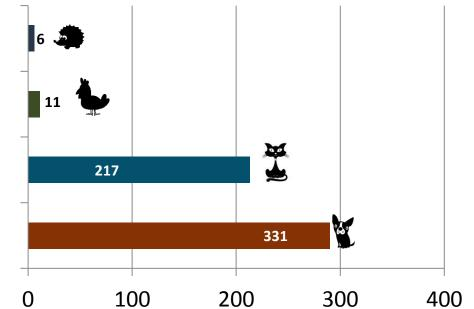
Monthly Report OCTOBER 2015

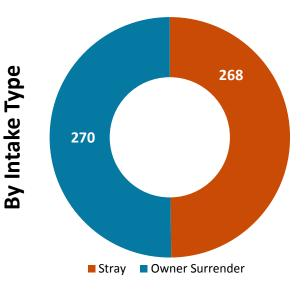


October 2015 Intakes

	Kitten	Adult Cat	Рирру	Adult Dog	Other	Wildlife	Total
Owner Surrender	69	64	30	97	10	0	270
Request for Humane Euthanasia	0	7	0	19	1	0	27
Stray	44	33	42	143	0	6	268
Total	113	104	72	259	11	6	565

Kitten/Puppy: 6 weeks old to 11 months old Adult Cat/Dog: 1 year or older Other: Includes Livestock, small animals

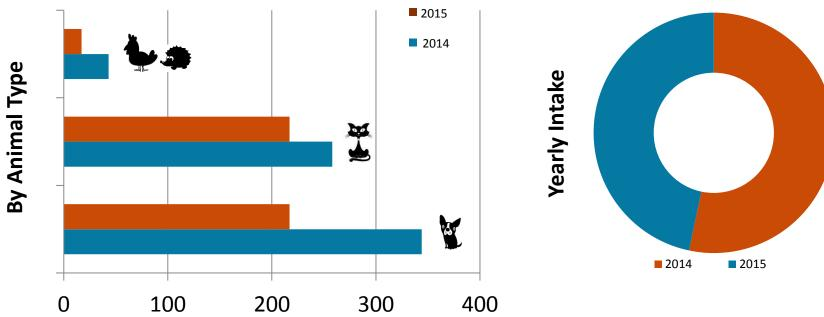




October 2014 to 2015 Intakes

		20)14		2015				
	Cats	Dogs	Other	Total	Cats	Dogs	Other	Total	
Owner Surrender	132	149	10	291	133	127	10	270	
Request for Humane Euthanasia (Owner Surrender)	3	8	0	11	7	19	1	27	
Stray	123	187	33	343	77	185	6	268	
Total	258	344	43	645	217	331	17	565	

Other: Includes Livestock, small animals and wildlife



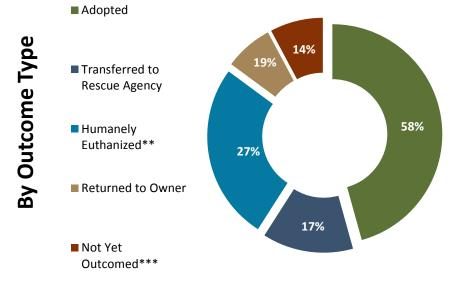
October 2015 Outcomes*

	Kitten	Adult Cat	Рирру	Adult Dog	Other	Wildlife	Total
Adopted	94	71	31	131	1	0	328
Transferred to Rescue Agency	25	3	19	34	15	0	96
Returned to Owner	0	1	4	46	0	0	51
Community Cats Program	0	9	0	0	0	0	9
Humanely Euthanized	32	59	13	79	1	3	187
Total	151	143	67	290	17	3	671

Kitten/Puppy: 6 weeks old to 12 months old

Adult Cat/Dog: 1 year or older

Other: Includes Livestock, small animals and wildlife



*Outcome Data will rarely match Intake Data due to the fluidity of the shelter census. Animals are constantly being moved through the "Animal Flow Through" process.

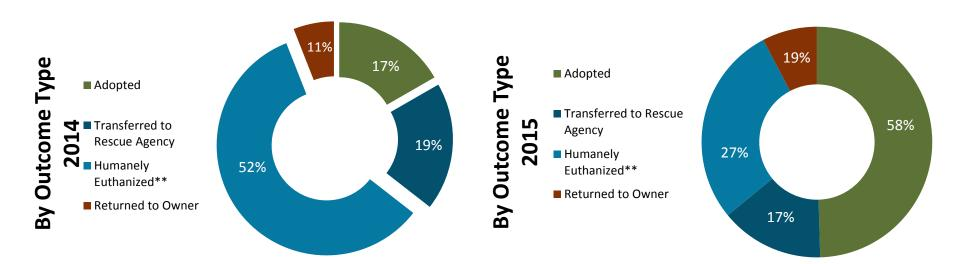
**This percentage does not include Owner Requested Euthanasia and Wildlife.

***Not Yet Outcomed refers to animals that are still in the shelter or foster care.

October 2014 to 2015 Outcomes*

		2014				2015				
	Cats	Dogs	Other	Total	Cats	Dogs	Other	Total		
Adopted	48	56	5	109	165	162	1	328		
Transferred to Rescue Agency	20	94	9	123	28	53	15	96		
Returned to Owner	2	37	0	39	1	50	0	51		
Community Cat Program	2	0	0	2	9	0	0	9		
Humanely Euthanized	226	140	16	382	91	92	4	187		
Total	298	327	30	655	294	357	20	671		

Other: Includes Livestock, small animals and wildlife



*Outcome Data will rarely match Intake Data due to the fluidity of the shelter census. Animals are constantly being moved through the "Animal Flow Through" process.

**This percentage does not include Owner Requested Euthanasia and Wildlife.