Metro Animal Care and Control

Monthly Report

January 2016



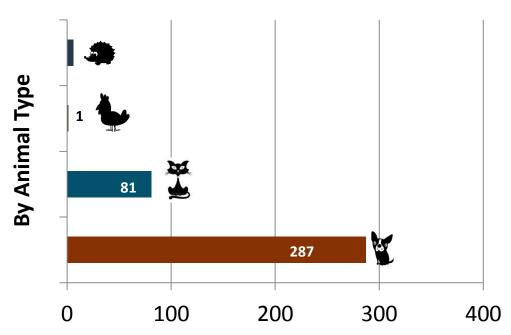
January 2016 Intakes

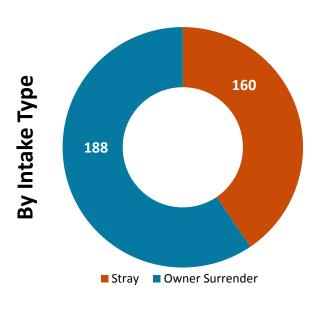
	Kitten	Adult Cat	Рирру	Adult Dog	Other	Wildlife	Total
Owner Surrender	9	38	28	106	1	6	188
					_		
Request for Humane	0	6	0	21	0	0	27
Euthanasia							
Stray	4	24	37	95	0	0	160
Total	13	68	65	222	1	6	375

Kitten/Puppy: 6 weeks old to 11 months old

Adult Cat/Dog: 1 year or older

Other: Includes Livestock, small animals

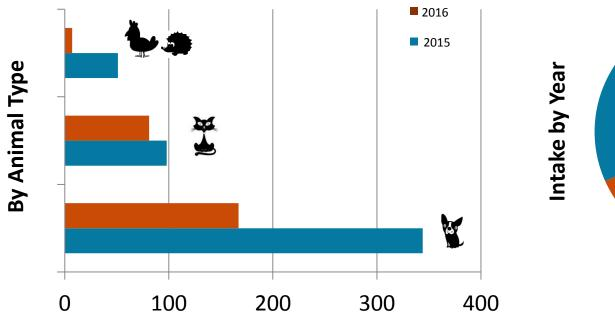


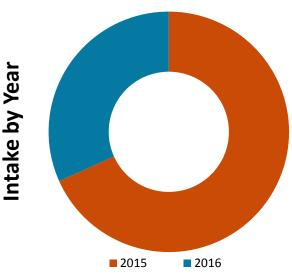


January 2015 to 2016 Intakes

		20)15		2016				
	Cats	Dogs	Other	Total	Cats	Dogs	Other	Total	
Owner Surrender	43	168	18	229	47	134	7	188	
Request for Humane Euthanasia (Owner Surrender)	8	14	4	26	6	21	0	27	
Stray	47	162	29	238	28	132	0	160	
Total	98	344	51	493	81	167	7	375	

Other: Includes Livestock, small animals and wildlife





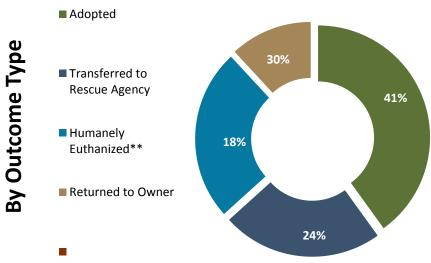
January 2016 Outcomes*

	Kitten	Adult Cat	Puppy	Adult Dog	Other	Wildlife	Total
Adopted	9	26	34	85	1	0	155
Transferred to Rescue Agency	6	34	13	34	3	0	90
Returned to Owner	0	3	0	43	0	0	46
Community Cats Program	0	10	0	0	0	0	10
Humanely Euthanized	1	23	2	68	0	2	96
Total	16	96	49	230	4	2	397

Kitten/Puppy: 6 weeks old to 12 months old

Adult Cat/Dog: 1 year or older

Other: Includes Livestock, small animals and wildlife



^{*}Outcome Data will rarely match Intake Data due to the fluidity of the shelter census. Animals are constantly being moved through the "Animal Flow Through" process.

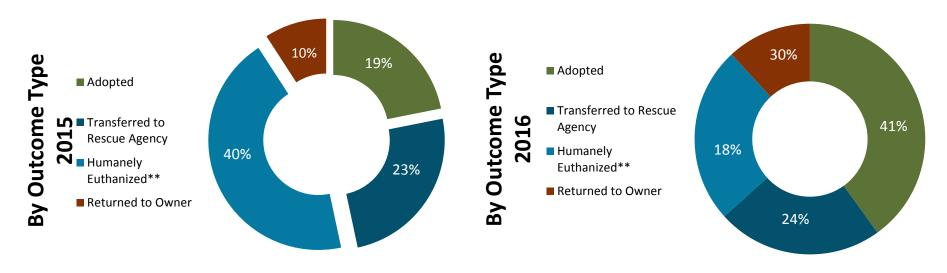
^{**}This percentage does not include Owner Requested Euthanasia and Wildlife.

^{***}Not Yet Outcomed refers to animals that are still in the shelter or foster care.

January 2015 to 2016 Outcomes*

	2015				2016				
	Cats	Dogs	Other	Total	Cats	Dogs	Other	Total	
Adopted	28	66	4	98	35	119	1	155	
Transferred to Rescue Agency	8	90	13	111	40	47	3	90	
Returned to Owner	2	48	0	50	3	43	0	46	
Community Cat Program	0	0	0	0	10	0	0	10	
Humanely Euthanized	61	111	26	198	24	70	2	96	
Total	99	315	43	457	112	279	6	397	

Other: Includes Livestock, small animals and wildlife



^{*}Outcome Data will rarely match Intake Data due to the fluidity of the shelter census. Animals are constantly being moved through the "Animal Flow Through" process.

^{**}This percentage does not include Owner Requested Euthanasia and Wildlife.