Metro Animal Care and Control

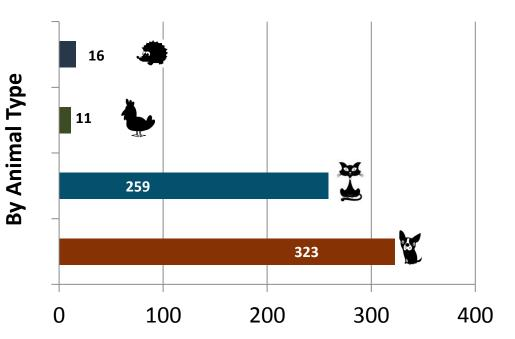
Monthly Report SEPTEMBER 2015

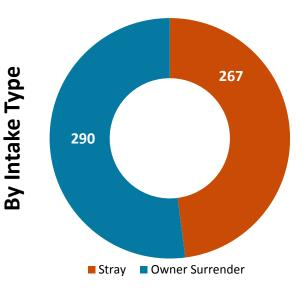


September 2015 Intakes

| | Kitten | Adult Cat | Рирру | Adult Dog | Other | Wildlife | Total |
|----------------------------------|--------|-----------|-------|-----------|-------|----------|-------|
| Owner Surrender | 57 | 81 | 28 | 117 | 7 | 0 | 290 |
| Request for Humane Euthanasia | 9 | 13 | 1 | 29 | 0 | 0 | 52 |
| Stray | 66 | 33 | 25 | 123 | 4 | 16 | 267 |
| Total | 132 | 127 | 54 | 269 | 11 | 16 | 609 |

Kitten/Puppy: 6 weeks old to 11 months old Adult Cat/Dog: 1 year or older Other: Includes Livestock, small animals

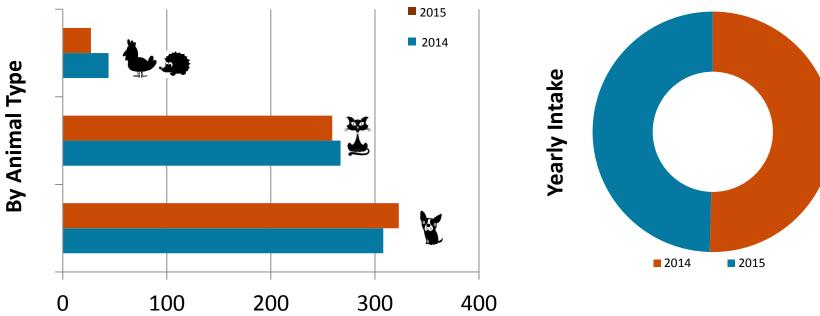




September 2014 to 2015 Intakes

| | 2014 | | | | 2015 | | | |
|--|------|------|-------|-------|------|------|-------|-------|
| | Cats | Dogs | Other | Total | Cats | Dogs | Other | Total |
| Owner Surrender | 93 | 180 | 10 | 283 | 138 | 145 | 7 | 290 |
| Request for Humane Euthanasia (Owner Surrender) | 2 | 1 | 1 | 4 | 22 | 30 | 0 | 52 |
| Stray | 172 | 127 | 33 | 332 | 99 | 148 | 20 | 267 |
| Total | 267 | 308 | 44 | 619 | 259 | 323 | 27 | 609 |

Other: Includes Livestock, small animals and wildlife



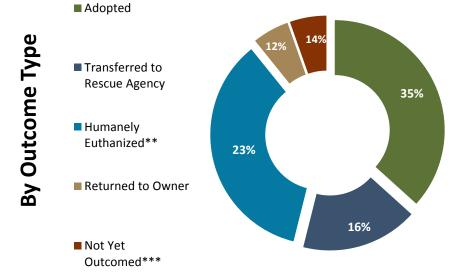
September 2015 Outcomes*

| | Kitten | Adult Cat | Рирру | Adult Dog | Other | Wildlife | Total |
|------------------------------|--------|--------------|-------|-----------|-------|----------|-------|
| Adopted | 67 | 35 | 24 | 82 | 3 | 0 | 211 |
| Transferred to Rescue Agency | 15 | 3 | 33 | 43 | 5 | 0 | 99 |
| Returned to Owner | 2 | 3 | 0 | 26 | 0 | 0 | 31 |
| Community Cats Program | 16 | 15 | 0 | 0 | 0 | 0 | 31 |
| Humanely Euthanized | 50 | 44 | 3 | 96 | 0 | 10 | 203 |
| Total | 150 | 100 | 60 | 247 | 8 | 10 | 575 |

Kitten/Puppy: 6 weeks old to 12 months old

Adult Cat/Dog: 1 year or older

Other: Includes Livestock, small animals and wildlife



*Outcome Data will rarely match Intake Data due to the fluidity of the shelter census. Animals are constantly being moved through the "Animal Flow Through" process.

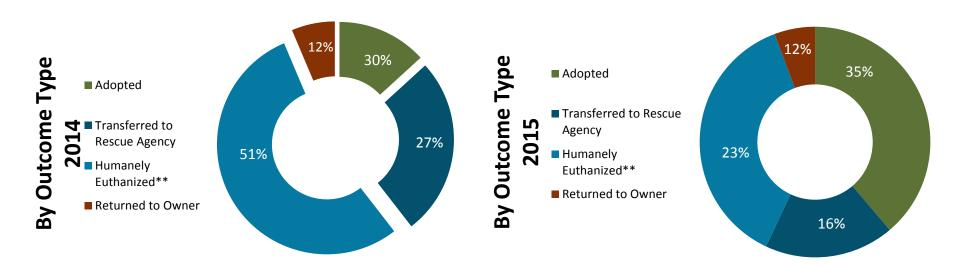
**This percentage does not include Owner Requested Euthanasia and Wildlife.

***Not Yet Outcomed refers to animals that are still in the shelter or foster care.

September 2014 to 2015 Outcomes*

| | | 2014 | | | | 2015 | | | |
|------------------------------|------|------|-------|-------|------|------|-------|-------|--|
| | Cats | Dogs | Other | Total | Cats | Dogs | Other | Total | |
| Adopted | 40 | 41 | 4 | 85 | 102 | 106 | 3 | 211 | |
| Transferred to Rescue Agency | 6 | 158 | 5 | 169 | 18 | 76 | 5 | 99 | |
| Returned to Owner | 5 | 34 | 0 | 39 | 5 | 26 | 0 | 31 | |
| Community Cat Program | 4 | 0 | 0 | 4 | 31 | 0 | 0 | 31 | |
| Humanely Euthanized | 209 | 113 | 26 | 348 | 94 | 99 | 10 | 203 | |
| Total | 264 | 346 | 35 | 645 | 250 | 307 | 18 | 575 | |

Other: Includes Livestock, small animals and wildlife



*Outcome Data will rarely match Intake Data due to the fluidity of the shelter census. Animals are constantly being moved through the "Animal Flow Through" process.

**This percentage does not include Owner Requested Euthanasia and Wildlife.