Metro Animal Care and Control

Monthly Report AUGUST 2015



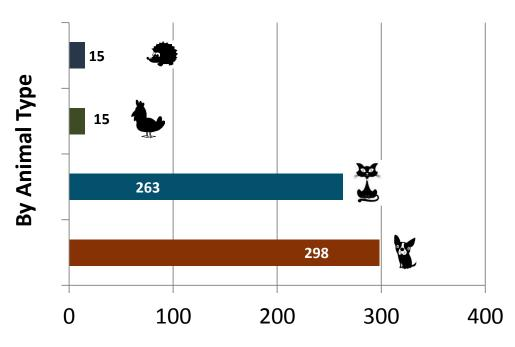
August 2015 Intakes

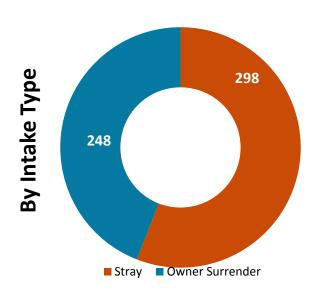
	Kitten	Adult Cat	Puppy	Adult Dog	Other	Wildlife	Total
Owner Surrender	70	55	24	90	9	0	248
Owner Surrender	70	55	24	90	9	U	248
Request for Humane	21	13	0	11	0	0	45
Euthanasia							
Stray	71	33	38	135	6	15	298
Total	162	101	62	236	15	15	591

Kitten/Puppy: 6 weeks old to 11 months old

Adult Cat/Dog: 1 year or older

Other: Includes Livestock, small animals

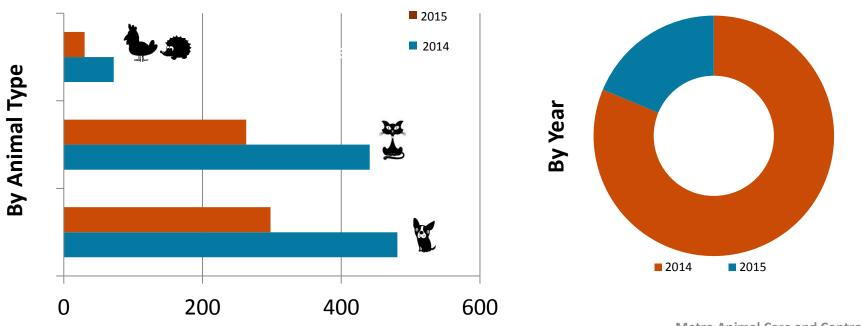




August 2014 to 2015 Intakes

		20)14		2015				
	Cats	Dogs	Other	Total	Cats	Dogs	Other	Total	
Owner Surrender	160	236	0	396	125	114	9	248	
Request for Humane Euthanasia (Owner Surrender)	3	23	0	26	34	11	0	45	
Stray	278	222	72	572	104	173	21	298	
Total	441	481	72	994	263	298	30	591	

Other: Includes Livestock, small animals and wildlife



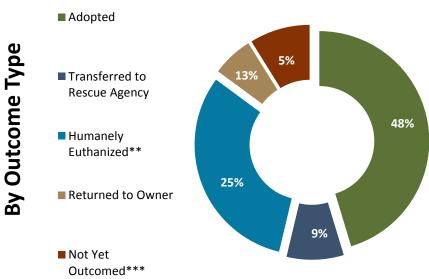
August 2015 Outcomes*

	Kitten	Adult Cat	Puppy	Adult Dog	Other	Wildlife	Total
Adopted	91	53	30	106	6	0	286
Transferred to Rescue Agency	4	0	5	27	17	0	53
Returned to Owner	2	2	1	33	0	0	38
Community Cats Program	0	0	0	0	0	0	0
Humanely Euthanized	63	56	7	72	0	7	205
Total	160	111	43	238	23	7	582

Kitten/Puppy: 6 weeks old to 12 months old

Adult Cat/Dog: 1 year or older

Other: Includes Livestock, small animals and wildlife



^{*}Outcome Data will rarely match Intake Data due to the fluidity of the shelter census. Animals are constantly being moved through the "Animal Flow Through" process.

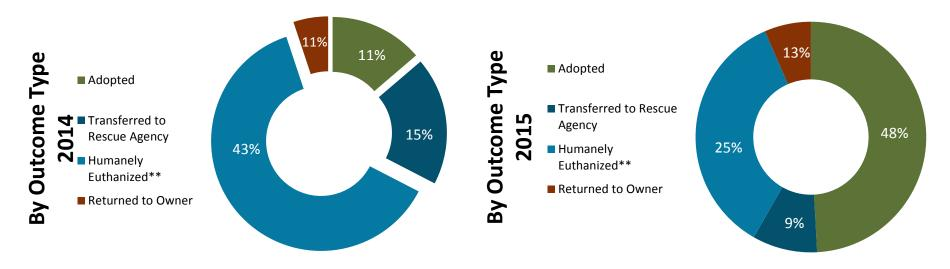
^{**}This percentage does not include Owner Requested Euthanasia and Wildlife.

^{***}Not Yet Outcomed refers to animals that are still in the shelter or foster care.

August 2014 to 2015 Outcomes*

	2014				2015				
	Cats	Dogs	Other	Total	Cats	Dogs	Other	Total	
Adopted	53	55	2	110	144	136	6	286	
Transferred to Rescue Agency	21	118	12	151	4	32	17	53	
Returned to Owner	4	51	0	55	4	34	0	38	
Community Cat Program	7	0	0	7	0	0	0	0	
Humanely Euthanized	261	193	45	499	119	79	7	205	
Total	346	417	59	822	271	281	30	582	

Other: Includes Livestock, small animals and wildlife



^{*}Outcome Data will rarely match Intake Data due to the fluidity of the shelter census. Animals are constantly being moved through the "Animal Flow Through" process.

^{**}This percentage does not include Owner Requested Euthanasia and Wildlife.