Metro Animal Care and Control

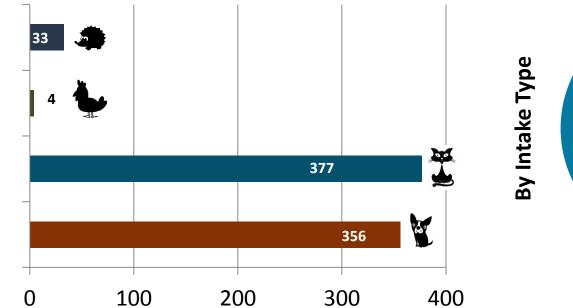
Monthly Report June 2015

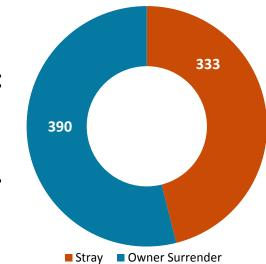


June 2015 Intakes

| | Kitten | Adult Cat | Рирру | Adult Dog | Other | Wildlife | Total |
|----------------------------------|--------|-----------|-------|-----------|-------|----------|-------|
| Owner Surrender | 121 | 82 | 18 | 166 | 3 | 0 | 390 |
| Request for Humane Euthanasia | 9 | 11 | 1 | 25 | 1 | 0 | 47 |
| Stray | 101 | 53 | 20 | 126 | 0 | 33 | 333 |
| Total | 231 | 146 | 39 | 317 | 4 | 33 | 770 |

Kitten/Puppy: 6 weeks old to 11 months old Adult Cat/Dog: 1 year or older Other: Includes Livestock, small animals



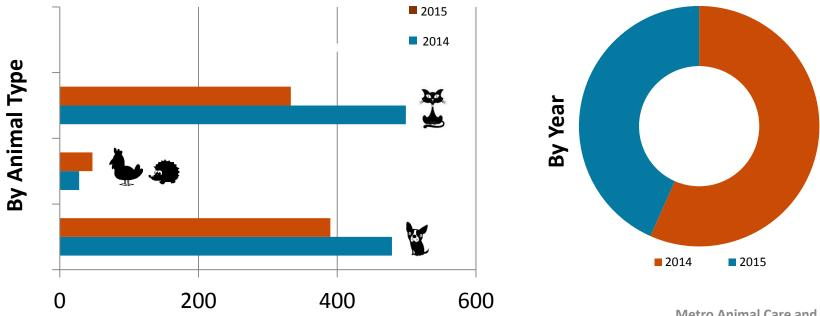


Metro Animal Care and Control 2

June 2014 to 2015 Intakes

| | 2014 | | | | 2015 | | | |
|--|------|------|-------|-------|------|------|-------|-------|
| | Cats | Dogs | Other | Total | Cats | Dogs | Other | Total |
| Owner Surrender | 271 | 204 | 4 | 479 | 203 | 184 | 3 | 390 |
| Request for Humane Euthanasia (Owner Surrender) | 5 | 23 | 0 | 28 | 20 | 26 | 1 | 47 |
| Stray | 295 | 158 | 48 | 499 | 154 | 146 | 33 | 333 |
| Total | 569 | 385 | 52 | 1006 | 377 | 356 | 37 | 770 |

Other: Includes Livestock, small animals and wildlife



Metro Animal Care and Control 3

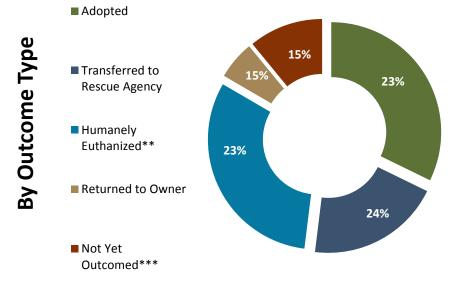
June 2015 Outcomes*

| | Kitten | Adult Cat | Рирру | Adult Dog | Other | Wildlife | Total |
|------------------------------|--------|--------------|-------|-----------|-------|----------|-------|
| Adopted | 29 | 16 | 25 | 57 | 0 | 0 | 127 |
| Transferred to Rescue Agency | 38 | 12 | 15 | 66 | 5 | 1 | 137 |
| Returned to Owner | 0 | 4 | 1 | 40 | 0 | 0 | 45 |
| Community Cats Program | 0 | 0 | 0 | 0 | 0 | 0 | 0 |
| Humanely Euthanized | 49 | 61 | 9 | 106 | 1 | 32 | 258 |
| Total | 116 | 93 | 50 | 269 | 6 | 33 | 567 |

Kitten/Puppy: 6 weeks old to 12 months old

Adult Cat/Dog: 1 year or older

Other: Includes Livestock, small animals and wildlife



*Outcome Data will rarely match Intake Data due to the fluidity of the shelter census. Animals are constantly being moved through the "Animal Flow Through" process.

**This percentage does not include Owner Requested Euthanasia and Wildlife.

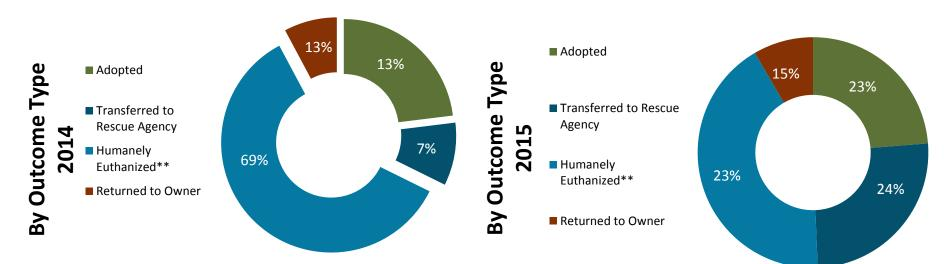
Metro Animal Care and Control 4

***Not Yet Outcomed refers to animals that are still in the shelter or foster care.

June 2014 to 2015 Outcomes*

| | 2014 | | | | 2015 | | | | |
|------------------------------|------|------|-------|-------|------|------|-------|-------|--|
| | Cats | Dogs | Other | Total | Cats | Dogs | Other | Total | |
| Adopted | 48 | 73 | 5 | 126 | 45 | 82 | 0 | 127 | |
| Transferred to Rescue Agency | 7 | 60 | 5 | 72 | 50 | 81 | 6 | 137 | |
| Community Cats Program | 0 | 0 | 0 | 0 | 0 | 0 | 0 | 0 | |
| Returned to Owner | 5 | 61 | 0 | 66 | 4 | 41 | 0 | 45 | |
| Humanely Euthanized | 482 | 167 | 26 | 675 | 110 | 115 | 1 | 226 | |
| Total | 542 | 361 | 36 | 939 | 209 | 319 | 7 | 535 | |

Other: Includes Livestock, small animals and wildlife



*Outcome Data will rarely match Intake Data due to the fluidity of the shelter census. Animals are constantly being moved through the "Animal Flow Through" process.

**This percentage does not include Owner Requested Euthanasia and Wildlife.